

THE MADURAI DIRAVIYAM THAYUMANAVAR HINDU COLLEGE



Pettai, Tirunelveli-627 010 Tamilnadu

AQAR 2013-14 Annual Quality Assurance Report

IQAC (September2014)

Part-A

I. Details of the Institution

1.1 Name of the Institution	:	The Madurai D Thayumanavar College.	U
1.2 Address Line 1	:	The M.D.T.Hind Pettai, Tirunelveli-627 Tamilnadu.	
Address Line 2	:	The M.D.T.Hind Pettai, Tirunelveli-627 Tamil Nadu.	
City/Town	:	Tirunelveli.	
State	:	Tamilnadu.	
Pin Code	:	627 006	
Institution e-mail address	8:	mdthinducolle	ge@gmail.com
Contact Nos.	:	Principal(Per.) Office	:23 42 914 :23 42 054
Name of the Head of the Institution	:	Dr.P.Chinnatha	ambi
Tel.No. with STD Code	:	Principal(Per.) Office	:0462-23 42 914 :0462-23 42 054
Mobile	:	9486286 079	

Name of the IQAC Co-ordinator	:	Mr.R.Johnson Victor Babu
Mobile	:	9994 266 503
IQAC e-mail address	:	mdtiqac@gmail.com
1.3 NAAC Track ID (For ex.MHCOGN 18879)	:	EC/36/024
1.4 Website address	:	www.mdthinducollege.org
Web-link of the AQAR	:	

http://www.mdthinducollege.org/AQAR201314.pdf

1.5 Accreditation Details :

Sl.No.	Cycle	Grade	CGPA	Year of Accreditation	Validity Period
1	1 st Cycle	B++	80.05	May 20,2005	5 Years
2	2 nd Cycle	В	2.56	November 30,2011	5 Years
3	3 rd Cycle				
4	4 th Cycle				

1.6 Date of Establishment of IQAC DD/MM/YYYY : 06/07/2005

1.7 AQAR for Year (for example 2010-11) : 2013-2014

- 1.8 Details of the previous year's AQAR submitted to NAAC after the latest Assessment and Accreditation by NAAC (for example AQAR 2010-11 submitted to NAAC on 12-10-2011)
 - i. AQAR 2011-2012 submitted to NAAC on 30.09.2012
 - ii. AQAR 2012-2013 submitted to NAAC on 22.12.2014
 - iii. AQAR
 - iv. AQAR

(DD/MM/YYYY) (DD/MM/YYYY)

1.9 Institutional Status

	University State	e 🗹 Centra	1	Deemed Private
	Affiliated College	Yes	\checkmark	No 🗌
	Constituent College	Yes		No 🗹
	Autonomous College	e Yes		No 🗹
	Regulatory Agency a (eg. AICTE, BCI, MC		itution	Yes 🗌 No 🗹
	Type of Institution	Coeducation		Men 🗌 Women 🗌
		Urban	$\mathbf{\nabla}$	Rural Tribal
	Financial Status			
	Grant-in-aid	UGC2(f)	\checkmark	UGC12B
	Grant-in-aid+Self Fi	nancing		Totally Self-financing
1.10	Type of Faculty/Prog	gramme		
	Arts Scien	nce 🗹 C	ommerc	e 🗹 Law 🗌
	PEI (PhysEdu)	TEI(Ed	u) 🗌	Engineering
	Health Science] Manag	ement	
	Other (Specify)			

1.11 Name of the Affiliating University (for the College)

ManonmaniamSundaranar University

1.12 Special status conferred by Central/State Government-UGC/CSIR/DST/DBT/ICMR etc

Autonomy by State/Central Govt.		
/University	:	NO
University with potential for Excellence	:	NO
UGC-CPE	:	NO
DST Star Scheme	:	NO
UGC-CE	:	NO
UGC-Special Assistance Programme	:	NO
DST-FIST	:	NO
UGC-Innovative PG programmes	:	NO
Any other (Specify)	:	NO
UGC-COP Programmes	:	NO

2. IQAC Composition and Activities

2.1 No. of Teachers	:	5
2.2 No. of Administrative/		
Technical Staff 2.3 No. of Students	:	1 Nil
2.4 No. of Management representatives	:	2
2.5 No. of Alumni	:	Nil
2.6 No. of any other stakeholder and community representatives	:	2
2.7 No. of Employers/Industrialists	:	Nil
2.8 No of other External Experts	:	Nil
2.9 Total No. of members	:	12 Steering Committee
2.10 No. of IQAC meeting held	:	4

2.11 No. of meetings with various stakeholders :
No. 11 Faculty 8 THE M
Non-Teaching Staff Students 1 Alumni - TIR
Others 2 INTERNAL
2.12 Has IQAC received any funding from UGC during the year? STE
Yes No 1. Dr.P.CHINNATHAMBI
If yes, mention the amount 3,00,000/- Principal
2. Thiru. M.CHELLIAH, M.A 2.13 Seminars and Conference (only quality related) Member, College Managing Co (i) No.of Seminars/Conferences/Workshops/Symposia organized by the IQAC 3. Thiru. B.T CHIDAMBARAM, H Member, College Managing Co
Total Nos. International 4. T C.PARAMASIVAN, M.A. P <u>rot. ex</u> Head, Dept. of Tamil, J
National State 5. Thru. M.KANAGASABAPATH Advocate
Institutional Level 6. Dr. D. SRIDHAR, M.Sc, M.Ph
(ii) Themes Physics
7. Dr. M.ELANGO, M.P.Ed, M.P. 2.14 Significant Activities and contributions made by Associate Prof and Head, Dept
1. M.Phil. Physics introducedLANGO SUBRAMANL2. New Air Conditioned Seminar Hallte Prof. and Head, Dep
3. Library AutomationEETHARAMAN, M.A,4. Multi-purpose Hallrofessor of Economics
5. Safety Measures in the Dept. of Physical Education KAVITHA, M.Sc, M.Ph rof. and Head, Dept. of
T.S.NATARAJAN Office Superintendent
12. Mr. R.JOHNSON VICTOR B. Asst. Prof. and Head, Dept. o


2.15 Plan of Action by IQAC /Outcome

The plan of action chalked out by the IQAC in the beginning of the year towards quality enhancement and the outcome achieved by the end of the year*

Plan of Action	Achievements
1. Launching of Redesigned	Achievements
Dynamic College Website	Fulfilled
2. Toilets for Girls students	Fulfilled
3. More Fire-Safety Equipments	$\Sigma_{2} = 1C_{11} = 4$
	Fulfilled
4. Smart Class in the Dept. of Economics	Fulfilled
5. Construction of Bath Area in the Dept. of Physical Education	Fulfilled
6. Function of UGC Schemes Office	Fulfilled
7. Introduction of New Academic Programmes – M.Phil Physics	Fulfilled
8. New Air Conditioned Seminar Hall	
9. Toilet Facility for Players	Fulfilled
10. Erection of Memorial	Fulfilled
Pillar	Fulfilled
11. Library Automation	Fulfilled

*Attach the Academic Calendar of the year as Annexure

2.15 Whether the AQAR was placed in statutory body



Provide the details of the action taken

Details Enclosed

Part-B Criterion –I

1.Curricular Aspects

1.1 Details about Academic Programmes

Level of the Programme	Number of existing Programmes	Number of programmes added during the year	Number of self- financing programmes	Number of value added/Career Oriented programmes
PhD	4	-	_	_
PG	5	-	-	-
UG	9	-	6	-
PG Diploma	-	-	-	-
Advanced Diploma	-	-	-	-
Diploma	-	-	-	
Certificate	5		-	-
Others M.Phil.,	2		1	-
Total	25		7	-

Interdisciplinary	-	-	-	-
Innovative	-	-	-	-

1.2 (i) Flexibility of the Curriculum: CBCS(ii) Pattern of programmes:

Pattern	Number of programmes
Semester	28
Trimester	
Annual	4

1.3 Feedback from stak (on all aspects)	eholders*	Alumni		
Parents	Emp	oloyers	Students	\checkmark
Mode of feedback:				
Online Ma	anual 🗹	Co-operating	schools (forP	EI)
*Please provide an 1.4 Whether there is an If yes, mention the	ny revision/u	pdate of regul		

University revises syllabus once in every three years.

1.5 Any new Department/Centre introduced during the year. If yes, give details.

NO

Criterion –II

2. Teaching, Learning and Evaluation

2.1 Total No.of permanent faculty

Total	Assistant Professor	Associate Professors	Professors	Others
57	33	24	-	-

2.2 No. of permanent faculty with Ph.D.

2.3 No. of Faculty Positions Recruited (R) and Vacant (V) during the year

	Assistant Professors		Associate Professors		rs	Tot	al
R	V	R	V	R	V	R	V
_	26	-		-		-	26

26

2.4 No. of Guest and Visiting faculty and Temporary faculty

13

No. of	International	National	State
Faculty	level	level	level
Attended	07	16	41
Presented	10	37	12
papers	10	57	14
Resource			65
Persons			03

2.5 Faculty participation in conferences and symposia:

- 2.6 Innovative processes adopted by the institution in Teaching and Learning
 - 1. Use of ICT Teaching
 - 2. Use of Inflibnet
 - 3. Students' seminar with PPT
 - 4. More importance to life-oriented learning.
- 2.7 Total No. of actual teaching days during the academic year

180

2.8 Examination/Evaluation Reforms initiated by the Institution (for example: Open Book Examination, Bar Coding, Double Valuation, Photocopy, Online Multiple Choice Questions)

As per University norms

2.9 No. of faculty members involved in curriculum restructuring/revision/syllabus development as member of Board of Study/Faculty/Curriculum Development workshop

•	
2	
J	
-	

2.10 Average percentage of attendance of students



2.11 Course/Programme wise distribution of pass percentage:

	Total no.		Div	vision		
Title of the Programme	of students appeared	Distinction %	Ι%	II%	III%	Pass %
B.Sc. Maths	31	13	40	-	-	53
B.Sc. Physics	27	07	26	-	-	33
B.Sc. Chemistry	36	12	56	-	-	68
B.Sc. Zoology	33	07	46	-	-	54
B.Sc. Computer Science	33	06	55	-	-	61
B.Sc. Physical Education	48	02	46	-	-	48
B.A. Economics (TM)	46	-	25	03	-	28
B.A. Economics (EM)	41	-	30	08	-	38
B.Com	55	-	11	39	-	50
B.Com (General)- Unaided	62	-	02	40	-	42
B.Com (CA)- Unaided	58	-	57	11	-	68
B.Com (Corp)- Unaided	58	-	21	46	-	67
B.C.A. Unaided	40	13	67	-	-	80
B.A. English- Unaided	64	-	05	42	-	47
M.A. Tamil	14	20	80	-	_	100
M.A. Economics	20	-	33	-	-	33

M.Com	28	04	69	-	_	73
M.Sc. Maths	24	05	55	-	-	60
M.Sc. Physics	25	-	36	-	-	36

- 2.12 How does IQAC Contribute/Monitor/Evaluate the Teaching & Learning processes:
 - 1. Conducted regular meetings to make periodic assessments and analysis
 - 2. Remedial measures were taken.
 - 3. Initiated staff members to follow better strategies to handle classes effectively.
- 2.13 Initiatives undertaken towards faculty development

Faculty / Staff Development Programmes	Number of faculty benefitted
Refresher courses	6
UGC –Faculty Improvement Programmes	0
HRD programmes	0
Orientation programmes	1
Faculty exchange programme	0
Staff training conducted by the university	0
Staff training conducted by other institutions	0
Summer/Winter schools, Workshops, etc.	0
Others- seminars	0

Category	Number of Permanent Employees	Number of Vacant Positions	Number of permanent positions filled during the Year	Number of positions filled temporarily
Administrative Staff	16	21	0	5
Technical Staff	15	0	0	0

2.14 Details of Administrative and Technical Staff

Criterion-III

3. Research, Consultancy and Extension

- 3.1 Initiatives of the IQAC in Sensitizing/Promoting Research Climate in the institution
 - 1. Encouraged teachers to undertake research projects.
 - 2. Initiated teachers to identify suitable research areas and applyfor more major and minor projects.
 - 3. Conducted frequent meetings for analysing research activities.
 - 4. Planned to offer Research facilities for scholars

3.2 Details regarding major projects

	Completed	Ongoing	Sanctioned	Submitted
Number	-	-	-	-
Outlay in				
Rs.Lakhs	-	-	-	-

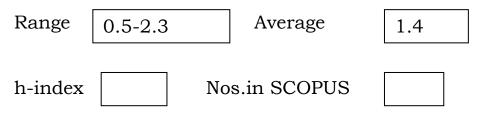
3.3 Details regarding minor projects

	Completed	Ongoing	Sanctioned	Submitted
Number	1	6	2	6
Outlay in Rs.Lakhs	60,000/-	9,27,326/-	3,80,000/-	-

3.4 Details on research publications

	International	National	Others
Peer Review		20	
Journals	_	20	-
Non-Peer			
Review	-	1	-
Journals			
e-Journals			-
Conference		20	
proceedings	-	20	-

3.5 Details on Impact factor of publications:



3.6 Research funds sanctioned and received from various funding agencies, industry and other organisations

Name of the Project	Duration Year	Name of the funding Agency	Total grant sanctioned	Received
Major projects	-	-	-	-
Minor Projects	2	UGC	4,75,000/-	2,80,000/-
Interdisciplinary Projects				
Industry sponsored				
Projects sponsored by the University/College				
Students research projects (Other than compulsory by the University)				
Any other (Specify) Central Institute of Classical Tamil			2,50,000/-	2,50,000/-
Total			7,25,000/-	5,30,000/-

3.7 No. of books published With ISBN No. Chapters in Edited Books i) ii) Without ISBN No. 3.8 No. of University Departments receiving funds from **UGC-SAP** CAS DST-FIST DBT Scheme/funds DPE 3.9 For Colleges DBT Star Scheme CPE Autonomy **INSPIRE** CE Any Other (specify)

3.10 Revenue generated through consultancy 0

3.11 No. of conferences organised by the Institution

Level	Interna tional	National	State	Univer sity	Coll ege
Number	1	3	0	0	3
Sponsoring agencies	Semmozhi Thamilaiv u Maiyam,	UGC, College			

- 3.12 No. of faculty served as experts, chairpersons or resource persons
- 65 3.13 No. of collaborations International National Any other 2 3.14 No. of linkages created during this year . 3.15 Total budget for research for current year in lakhs: From Funding agency 6,70,500 From Management of University/College . Total 6,70,500
- 3.16 No. of patents received this year

Type of Patent		Number
	Applied	
National	Granted	
International	Applied	2
International	Granted	
Commercialised	Applied	
Commercialised	Granted	

3.17 No. of research awards/recognitions received by faculty and research fellows of the institute in the year

Total	International	National	State	University	Dist	College

3.18 No. of faculty from the Institution who are Ph.D Guides and students register under them

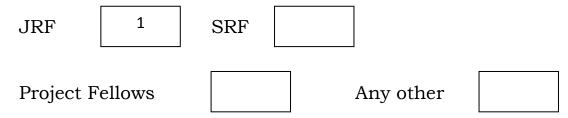


75


3.19 No. of Ph.D. awarded by faculty from the Institution



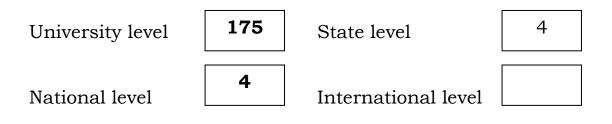
3.20 No. of Research scholars receiving the Fellowships (Newly enrolled + existing ones)



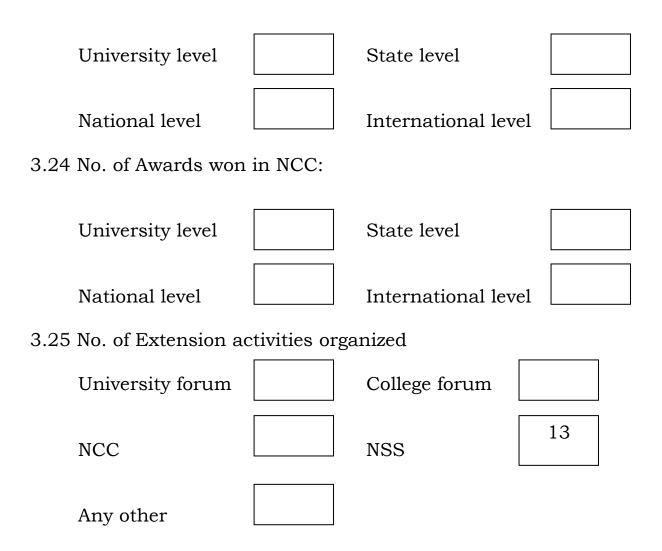
3.21 No. of students Participated in NSS events:



3.22 No. of students participated in NCC events:



3.23 No. of Awards won in NSS:



- 3.26 Major Activities during the year in the sphere of extension activities and Institutional Social Responsibility
 - 1. Blood Donation programme
 - 2. Red Ribbon programme
 - 3. Eco Programmes
 - 4. Women Empowerment Programmes
 - 5. Voters Awareness Programme
 - 6. Health Awareness Programme

Criterion –**IV**

4. Infrastructure and Learning Resources

4.1 Details of increase in infrastructure facilities:

Facilities	Existing	Newly created	Source of Fund	Total
Campus area	83 acres			83 acres
Class rooms	55			55
Laboratories	12			12
Seminar Halls	2	1	Dept. Fund	3
No. of important equipments purchased (≥1- 0 lakh) during the current year.	_	1	UGC	1
Value of the equipment purchased during the year (Rs.in Lakhs)	_	6,40,899	UGC	6,40,899
Others	22,78,540		Management	22,78,540

4.2 Computerization of administration and library

Administration and Library partially automated

4.3 Library services:

	Ex	isting	New	ly added	Total		
	No.	Value	No.	Value	No.	Value	
Text Books	68049	1685479	894	213372	68943	1898851	
Reference Books	718	83303	38	5506	756	88809	
e-Books	-	-	-	-	-	-	
Journals	86	74247	3	52444	89	126691	
e-Journals	-	-	-	-	-	-	
Digital Database	-	-	-	-	-	-	
CD & Video	171	4883	10	495	181	5338	
Others (Specify)	-	-	-	-	-	-	

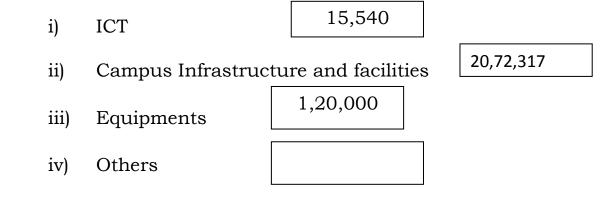
4.4 Technology up gradation (overall)

	Total Comp uters	Comp uter Labs	Inter net	Brow sing Centr es	Comp uter Centr es	Offi ce	Depart ments	Oth ers
Exist ing	130	85	8	0	0	20	17	0
Adde d	5	0	3	0	0	2	0	0
Total	135	85	11	0	0	22	17	0

4.5 Computer, Internet access, training to teachers and students and any other programme for technology upgradation (Networking, e-Governance etc.)

Planned to establish wifi connection throughout the campus.
 Internet Training is given to all students.

4.6 Amount spent on maintenance in lakhs:



Criterion –**V**

5. Students Support and Progression

5.1 Contribution of IQAC in enhancing awareness about Student Support Services

Each and every scheme and programme for students was promptly communicated to them by circulars, by placing in the notice boards and through the concerned faculty members and also through public address system. NCC, NSS and other student service schemes were steered up.

5.2 Efforts made by the institution for tracking the progression

Information was collected from students who visited the college after completion of the course. Information was collected through alumni meetings.

The whereabouts of the students were collected during Graduation functions.

5.3 (a) Total Number of students

UG	PG	M.Phil	Others
2063	207	14	0

(b) No.of students outside the state

0	
0	

(c) No. of international students

Men	No	%
	1311	57.3
	No	%
Women	973	42.6

		Las	t Year					Thi	s Year		
Gene ral	SC	ST	OBC	Phy sica lly Cha llen ged	Total	Gen eral	SC	ST	OBC	Phy sica lly cha llen ged	Total
621	491	3	123 6	8	2359	619	503	5	1141	16	2284

Demand ratio 1:3

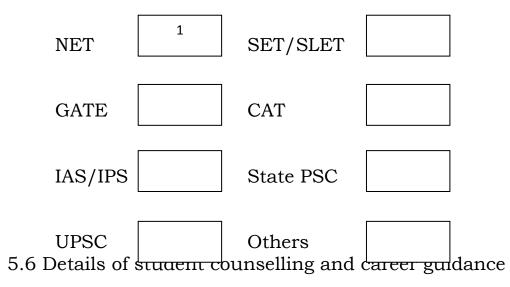
Dropout %

5.4 Details of student support mechanism for competitive examinations (if any)

No of students beneficiaries



5.5 No. of students qualified in these examinations



Counselling programmes were conducted regularly. A separate Placement Cells looked after career guidance.

No. of students benefitted

633

5.7 Details of campus placement

	Off campus		
Number of	Number of	Number of	Number of
Organizations	Students	Students	Students
Visited	Participated	Placed	Placed
3	210	15	


5.8 Details of gender sensitization programmes

- Women Cell which includes a over-all Coordinator and department wise Staff-representatives looked after the counselling and guidance of girl students.
- A certificate course in Silambam, a self-defence art was conducted exclusively for girls.

5.9 Students Activities

5.9.1 No. of students participated in Sports, Games and other events National level

State/University level



12

International level

No. of students participated in cultural events

State/University level




National level

37

International level



5.9.2 No. of medals/awards won by students in Sports, Games and other events



5.10 Scholarships and Financial Support

	Number of students	Amount
Financial support from institution	82	68,090
Financial support from government	705	27,02549
Financial support from other sources	_	_
Number of students who received International/National recognitions	_	_

5.11 Student organized/initiatives

Fairs:

State/University level
.

International level
.

Exhibition:
.

State/University level
.

International level
.

International level
.

State/University level
.

State/University level
.

State/University level
.

.
.

.
.

.
.

.
.

.
.

.
.

.
.

.
.

.
.

.
.

.
.

.
.

.
.

.
.

.
.

.
.

.
.

.
.

.
.

.
.

.
.

.
.

.
.

.
.

.
.

.
.

.
.

.
.

.
.

.
.

.
.

.
.

.
.

.
.

.
.

.
.

.
.

.
.

.
.

.
.

.
.

.
.

.
.

.
.

.
.

.
.

.
.

.
.

5.13 Major grievances of students (if any) redressed:

NIL

Criterion –**VI**

6. Governance, Leadership and Management

6.1 State the Vision and Mission of the institution

VISION

To shape the young learners to aim at success through perfection.

MISSION

To promote academic excellence in higher education To promote communal harmony

To make the students meet the global standards of life

To promote research temperament

6.2 Does the Institution has a management Information System

Yes

- 6.3 Quality improvement strategies adopted by the institution for each of the following:
 - 6.3.1 Curriculum Development
 - 1. Curriculum is designed by the University.
 - 2. The members of staff in University Board of Studies suggest various points for improvement.

6.3.2 Teaching and Learning

- 1. Use of ICT
- 2. Facilities made to receive learning source at E-Library.

6.3.3 Examination and Evaluation

- 1. Different types of class tests and evaluation techniques were adopted at college for quality improvement.
- 2. Internal examinations were conducted as per University norms

6.3.4 Research and Development

- 1. Teachers were encouraged to undertake various research projects.
- 2. They were initiated to present and publish research papers in seminars and conferences.
- 3. Students were encouraged to participate in seminars and present research papers

6.3.5 Library, ICT and physical infrastructure/instrumentation

Library, ICT and Physical infrastructure were enriched by adding new and latest addition of their kind.

6.3.6 Human Resource Management

The regular vacancies which were not sanctioned yet by the government were filled with temporary hands by Management in order to facilitate the students.

6.3.7 Faculty and Staff recruitment

- 1. Well qualified Faculty and staff recruited with a sanction from the state government as per requirements.
- 2. Roaster System followed during Faculty and Staffrecruitment

6.3.8 Industry Interaction /Collaboration

Placement Cell had established collaboration with Government ITI in teaching various life-oriented and technical courses.

6.3.9 Admission of Students

Admission was done on the basis of merit and reservation policies of the government.

6.4 Welfare schemes for

Teaching	Applicable government schemes
Non teaching	Applicable government schemes
Students	Scholarships from government Management Scholarships Sponsors scholarships Free coaching classes Career Guidance

6.5 Total corpus fund generated



6.6 Whether annual financial audit has been done



 $\mathbf{\nabla}$

No

6.7 Whether Academic and Administrative Audit (AAA) has been done?

	External		Internal	
Audit Type	Yes/No	Agency	Yes/No	Authority
Academic			Yes	IQAC Management
Administrative	Yes	Govt. Accountant General	Yes	IQAC Management

6.8 Does the University/Autonomous College declares results within 30 days

For UG Programmes





6.9 What efforts are made by the University/Autonomous College for Examination Reforms?

The affiliating University regularly implements examination reforms.

6.10 What efforts are made by the University to promote autonomy in the affiliated/constituent college?

6.11 Activities and support from the Alumni Association

- Alumini contribute many in campus development
- They provide financial aid to deserving students

6.12 Activities and support from the Parent –Teacher Association

Parent- Teachers Meetings are conducted every year. PTA offers salary to few temporary staff.

6.13 Development programmes for support staff

The support staff members are encouraged to makeuse of facilities provided by the for the government theirpromotions, avail themselves of the all to welfareschemes of government.

6.14 Initiatives taken by the institution to make the campus eco-friendly

The entire campus has been filled with natural beauty and the NSS units are encouraged to plant trees regularly. Many campaigns against plastic were organised.

Criterion –**VII**

7. Innovations and Best Practices

7.1 Innovations introduced during this academic year which have created a positive impact on the functioning of the institution. Give details.

1. Preserving of rare and old monuments inside the campus

- 7.2 Provide the Action Taken Report (ATR) based on the plan of action decided upon at the beginning of the year
 - 1. Launching of Redesigned Dynamic College Website
 - 2. Toilets for Girls students
 - 3. More Fire-Safety Equipments
 - 4. Smart Class in the Dept. of Economics
 - 5. Construction of Bath Area in the Dept. of Physical Education
 - 6. Function of UGC Schemes Office

7. Introduction of New Academic Programmes –M.Phil Physics

- 8. New Air Conditioned Seminar Hall
- 9. Toilet Facility for Players
- 10. Library Automation

- 7.3 Give two Best Practices of the institution (please see the format in the NAAC Self-study Manuals)
 - 1. ICT enabled teaching
 - 2. A certificate course in Self defence art (Silambam) exclusively for girl students to empower them.

*Provide the details in annexure (annexure need to be numbered as i, ii, iii)

- 7.4 Contribution to environmental awareness/protection
 - NSS units continuously planting trees in the campus area to make it greener.
 - Herbal garden was made to make an awareness on herbal medicine.

7.5 Whether environmental audit was conducted?

Yes



7.6 Any other relevant information the institution wishes to add. (for example SWOT Analysis)

Students feedback was analysed for further future action

8. Plans of institution for next year

- 1. Making Provision of LCD Projectors to all departments
- 2. New retiring room with modern facility for Women teachers.
- 3. Complete renovation and full automation of College Office.
- 4. New toilets near Indoor Stadium for Players.
- 5. New record room for Office.
- 6. Seed money provided to the departments to conduct UGC sponsored seminars.
- 7. New counter facilities for students.
- 8. To bring new courses in un-aided scheme.
- 9. Binding all old and rare volumes of College Library.
- 10. Construction of new Extension Building for College Library.
- 11. Establishment of Wi-Fi connection throughout the campus.
- 12. Purchase of Auto-Transformer for Secretary ALS meeting Hall.
- 13. Renovation of Physics Laboratory.

Name R.Johnson Victor Babu,

Name Dr, P.Chinnathambi, Ph.D

Sd/-

Sd/

Signature of the Coordinator, IQAC

Signature of the Chairperson, IQAC

Abbreviations:

CAS	-	Career Advanced Scheme
CAT	-	Common Admission Test
CBCS	-	Choice Based Credit System
CE	-	Centre for Excellence
COP	-	Career Oriented Programme
CPE	-	College with Potential for Excellence
DPE	-	Department with Potential for Excellence
GATE	-	Graduate Aptitude Test
NET	-	National Eligibility Test
PEI	-	Physical Education Institution
SAP	-	Special Assistance Programme
SF	-	Self Financing
SLET	-	State Level Eligibility Test
TEI	-	Teacher Education Institution
UPE	-	University with Potential Excellence
UPSC	-	Union Public Service Commission

Annexure- II

- 20.06.2013 College reopening
- 06.07.2013 Donor's Day Celebration
- 29.07.2013 Ist Internal Test Begins
- 15.08.2013 Independence day Celebration
- 16.09.2013 IInd Internal Test Begins
- 07.10.2013 IIIrd Internal Test Begins
- 31.10.2013 Last Working Day
- 04.12.2013 Even Semester Begins
- 09.01.2014 Kalaipongal Celebration
- 10.01.2014 Kalaipongal Celebration
- 26.01.2014 Republic Day Celebration
- 27.01.2014 Ist Internal Test Begins
- 10.03.2014 IInd Internal Test Begins
- 01.04.2014 IIIrd Internal Test Begins
- 21.04.2014 Last Working Day

Action Taken Report

The IQAC designs, discusses and implements various quality improvements. As it felt the college website in a static mode, it arranged to transform that into dynamic mode which enabled the views to receive information very early. The college has got more number of women staff, IQAC recommended the management for setting up an airy restroom with all modern facilities and it was fulfilled immediately. Also it increased the fire safety equipments. Various sanitary programmes such as toilet facility for players and a bath area for the students of Physical education who attended morning practice were done. A separate office has been set up to look after the UGC schemes.